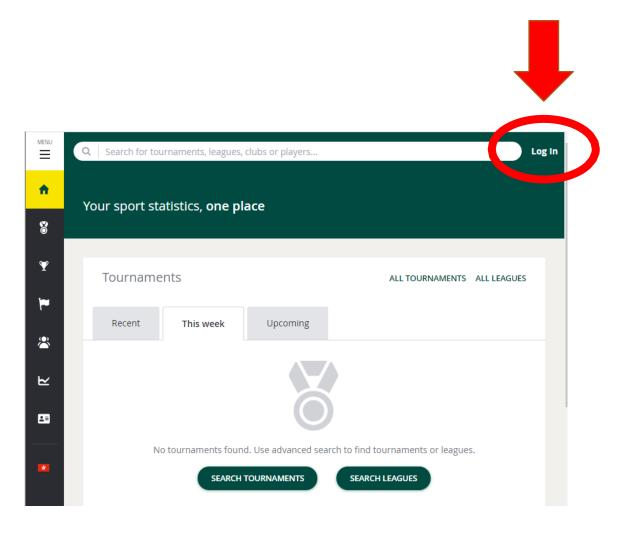
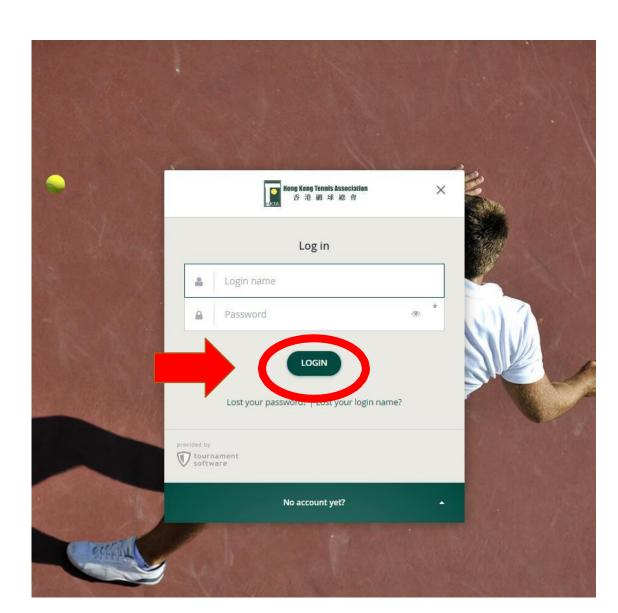
To enroll in a course, go to https://hkta.tournamentsoftware.com/ and log in to your HKTA pin account.

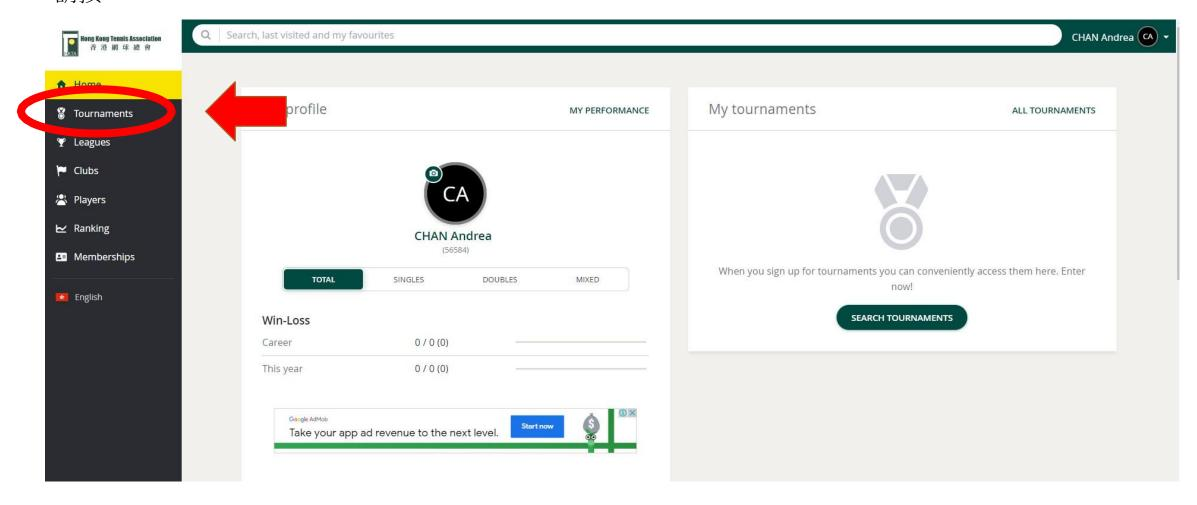
如欲報名參加訓練課程,請到 https://hkta.tournamentsoftware.com/ 登入你的香港網球總會帳戶。



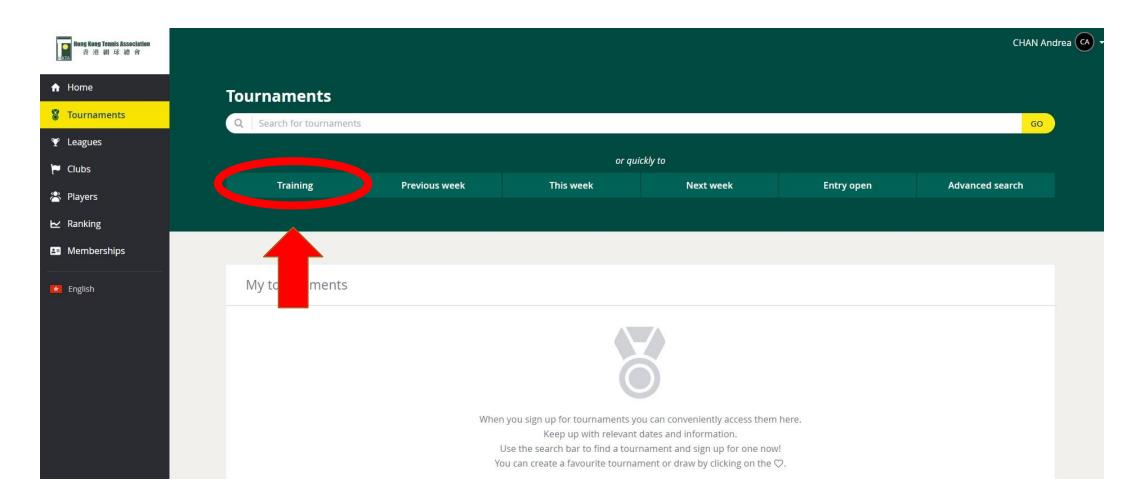


Click "Tournaments".

請按 "Tournaments"。

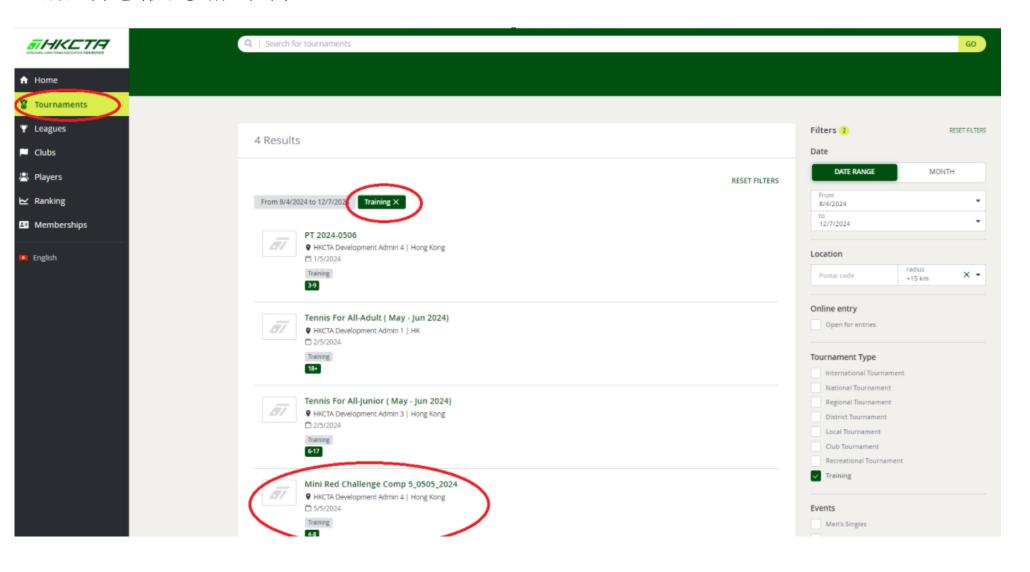


Click "Training". 請按"Training"。

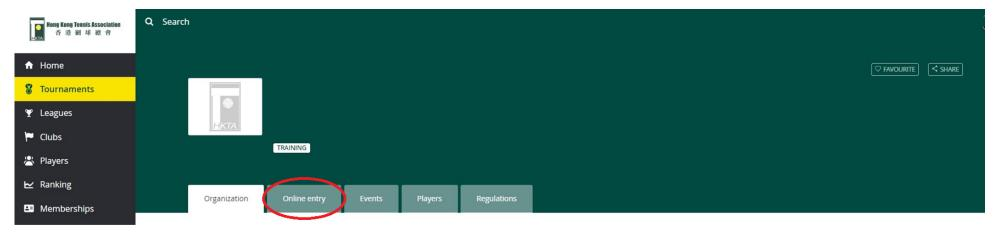


Pick the training programme you would like enroll.

請選擇想報名參加的課程。

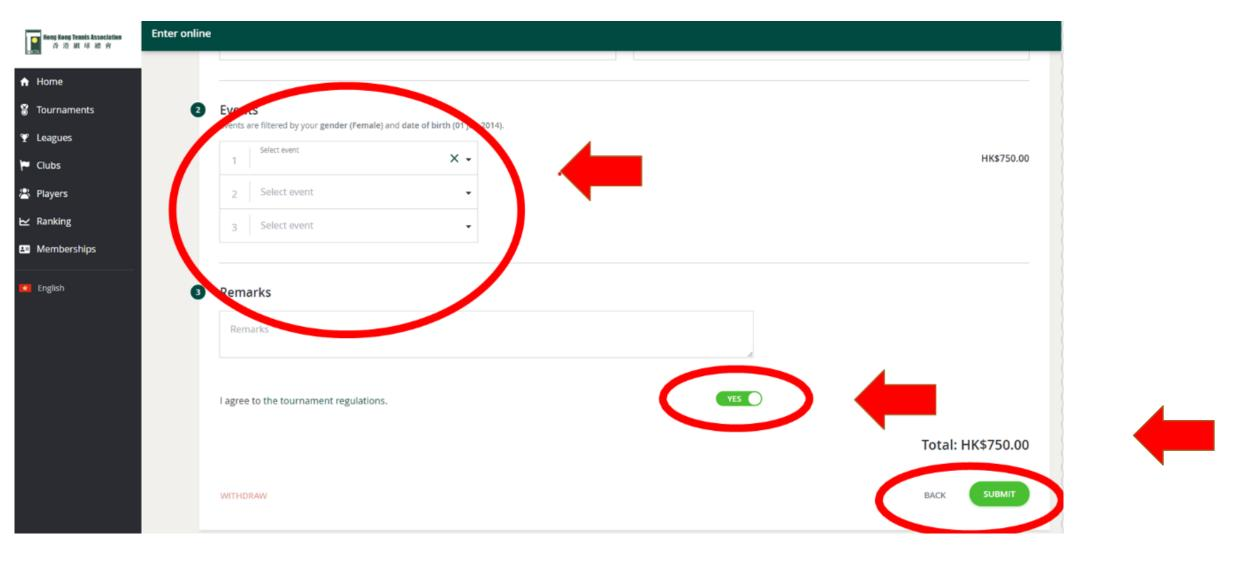


Click "Online entry". 請按"Online entry"。





Choose the training course you would like enroll, please click 'I agree to the tournament regulations' to read the details, choose 'YES' to agree on the regulations and click 'SUBMIT' to proceed to the payment page. 請選擇你想參加的課程編號,按"I agree to the tournament regulations."以細閱規則,然後按 "Yes" 以表示同意遵守,最後按"Submit"至付款方法的頁面。



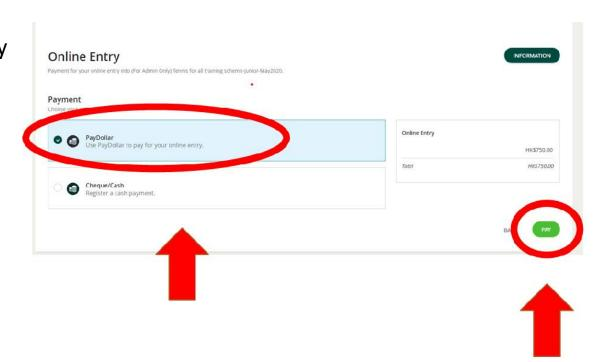
Choose your payment method.

For online payment, please choose PayDollar. PayDollar: Only Visa or Master are accepted, and the entry fee will be charged instantly.

請選擇付款方法。

如以網上付款,請選擇PayDollar。

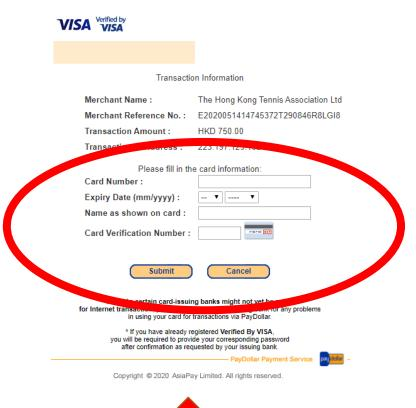
PayDollar: 只接受 VISA 或 Master 咭以網上即時付款方式繳交報名費用。



Choose the type of your credit card and fill in your credit card information.

選擇你的信用卡種類並填妥信用卡資料。





Click "Continue". 按 "Continue"。



Your application is successful. An 'Entry confirmation' email will be sent to your email address once the entry process completed. The email is automatically generated by the online system. It means that HKTA has received your entry(s). The final acceptance list will be posted on www.tennishk.org after the entry deadline.

完成報名後,會出現以下畫面;代表完成報名程序。

